



### HENRY.

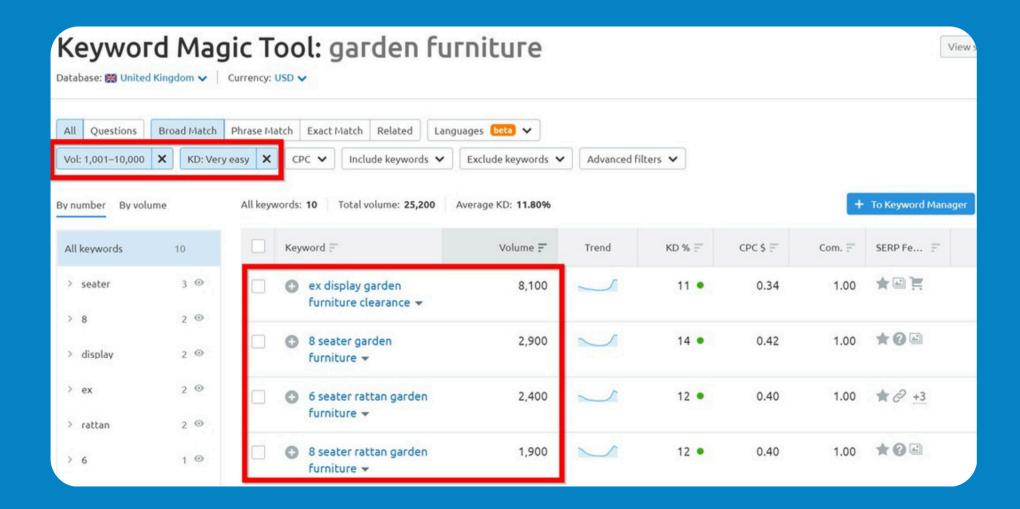
# Ways To Increase Your Website Traffic

**Henry Tips!!** 



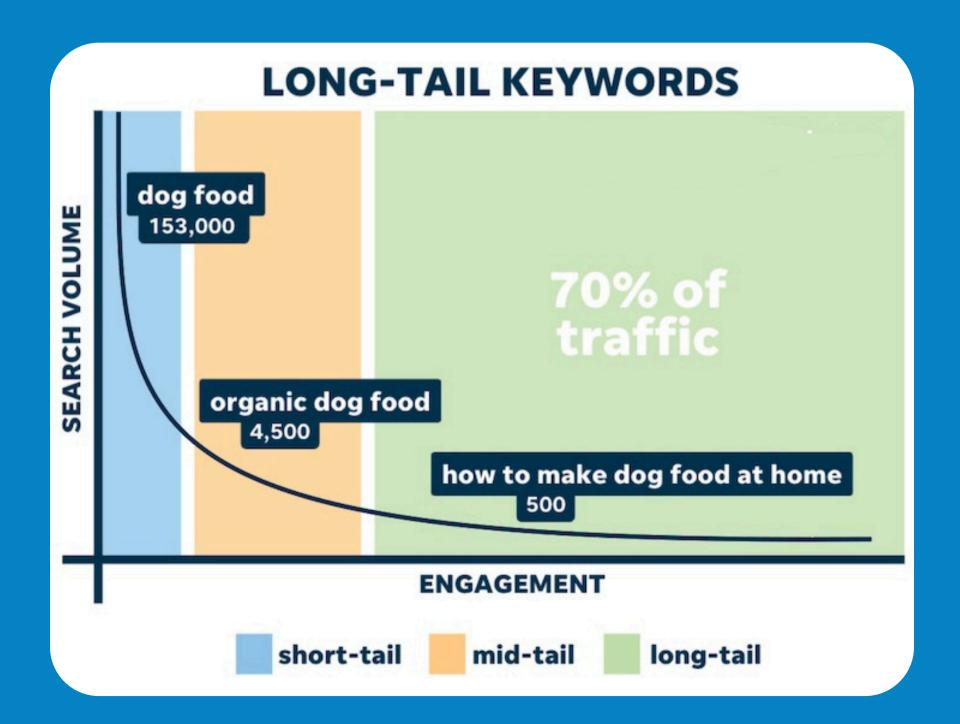
### 1) Target Keywords

- Find keywords people search for
- Use tools like Semrush, Ahrefs, Ubbersuggest for research
- Focus on keywords with higher traffic potential and less difficulty.



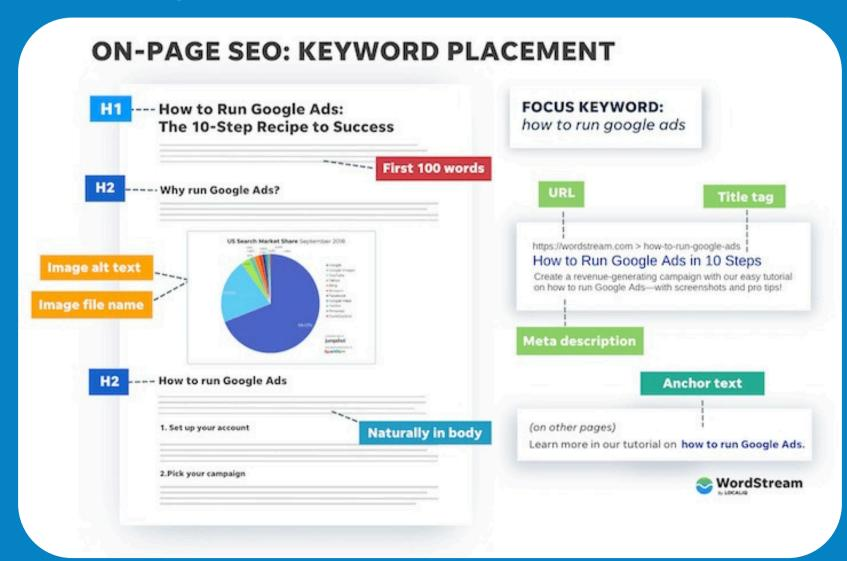
### 2) Use Long-Tail Keywords

- Easier to rank for than broad terms
- More relevant traffic Example: "how to increase website traffic" vs. "website"



# 3) Strategic Keyword Placement

- Title tag (meta title)
- H1 heading
- At least two H2 headings
- Naturally in the body
- The first 100 words
- Image file names and alt text
- Meta description



## 4) Optimize SERP Appearance

- Meta description: 155-165 characters
- Meta title: 60 characters max
- Make both actionable and keyword-rich

Electronic Frontier Foundation | Defending your rights in the digital world https://www.eff.org/ ▼ Electronic Frontier Foundation ▼ Based in San Francisco, EFF is a donor-supported membership organization working to protect fundamental rights regardless of technology; to educate the ...

#### Results from eff.org

### Q

### Electronic Frontier Foundation

EFF's Staff - Job Openings at EFF -Board of Directors - Contact EFF

### Our Work

Transparency - Free Speech - Defending the Balance - ...

### Deeplinks

We all know that the NSA uses word games to hide and ...

### Contact EFF

Please direct questions about EFF's ... For all other inquiries ...

### Donate to EFF

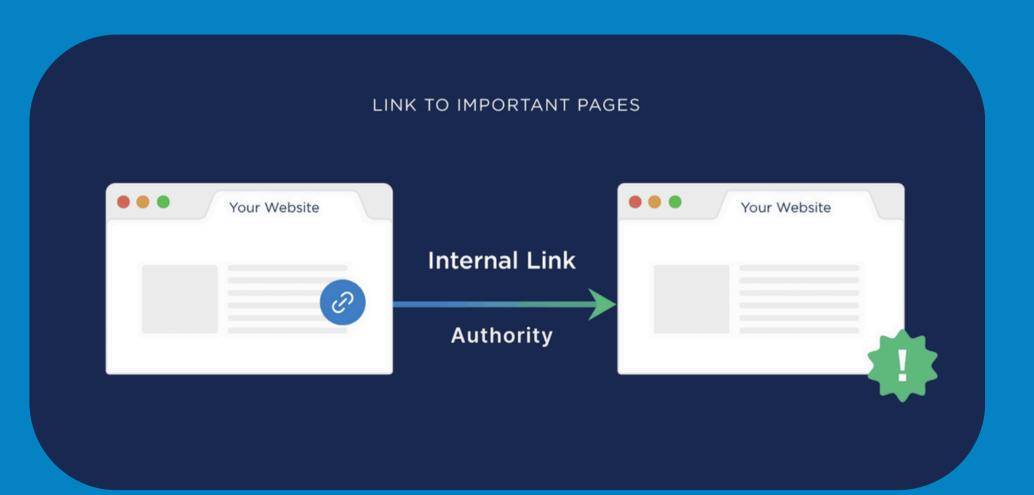
Donate to EFF. "Nobody does more lasting good for the ...

#### donate and become members

Help us add 2500 new and renewing members before our ...

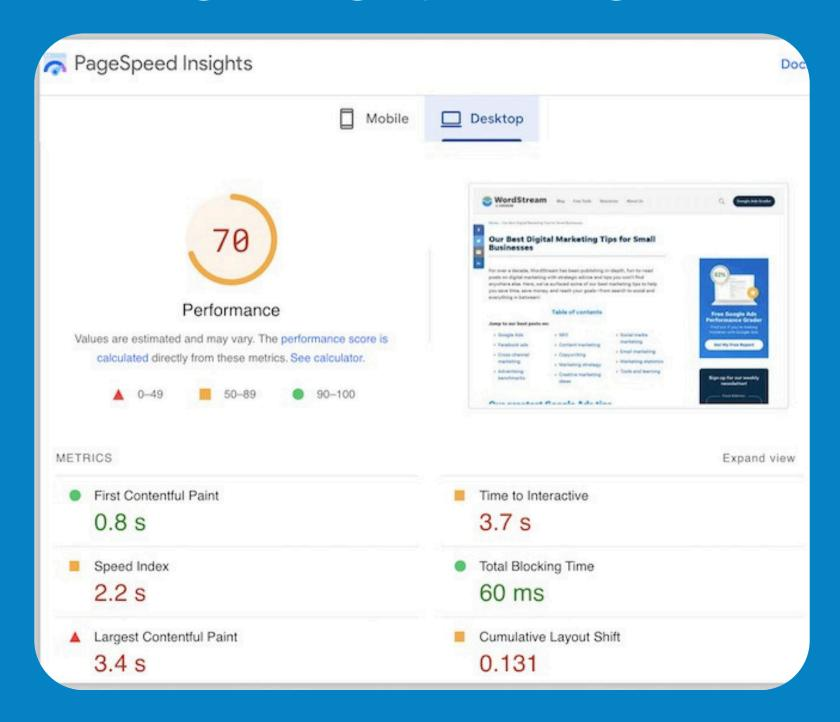
## 5) Link Internally

- Add 1-3 links to your own pages
- Helps visitors stay longer on your site
- Boosts rankings and traffic



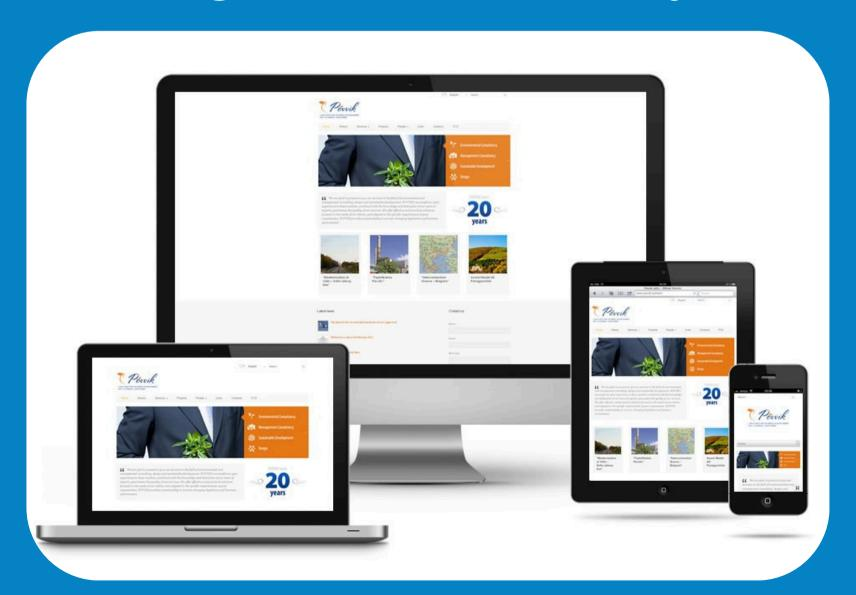
## 6) Improve Page Speed

- Slow pages hurt your rankings
- Optimize image sizes and structure
- Use Google's PageSpeed Insights for fixes



# 7) Make Your Site Mobile Friendly

- Mobile traffic is higher than desktop
- Ensure your site works well on all devices
- Make navigation smooth and easy



### 8) Use Schema Markup

- Helps search engines index your site
- Improves your site's snippets Use tools to implement easily

https://www.wpbeginner.com > WordPress Hosting :

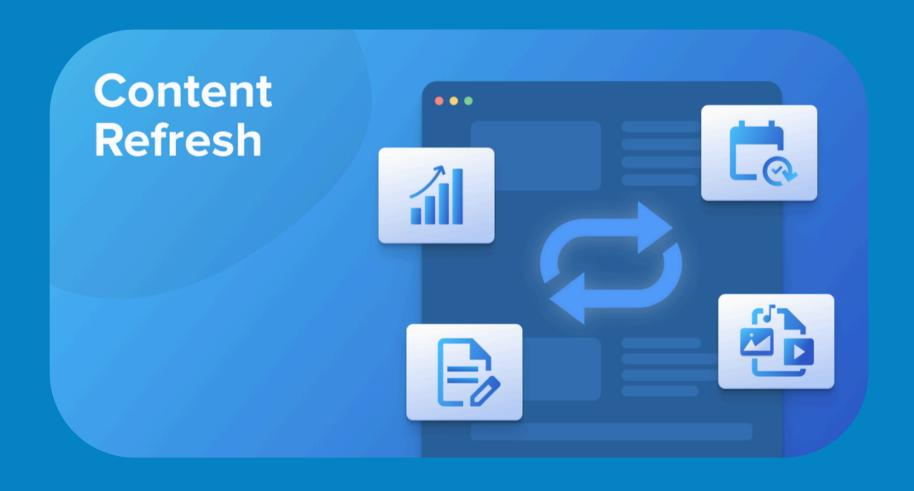
Bluehost Review 2021: Honest Look at Speed & Uptime

Looking for unbiased Bluehost reviews? We have been using Bluehost for over 12 years. See our honest Bluehost review of their speed, uptime, and support.

\* \* \* \* \* Rating: 4.9 · Review by Syed Balkhi

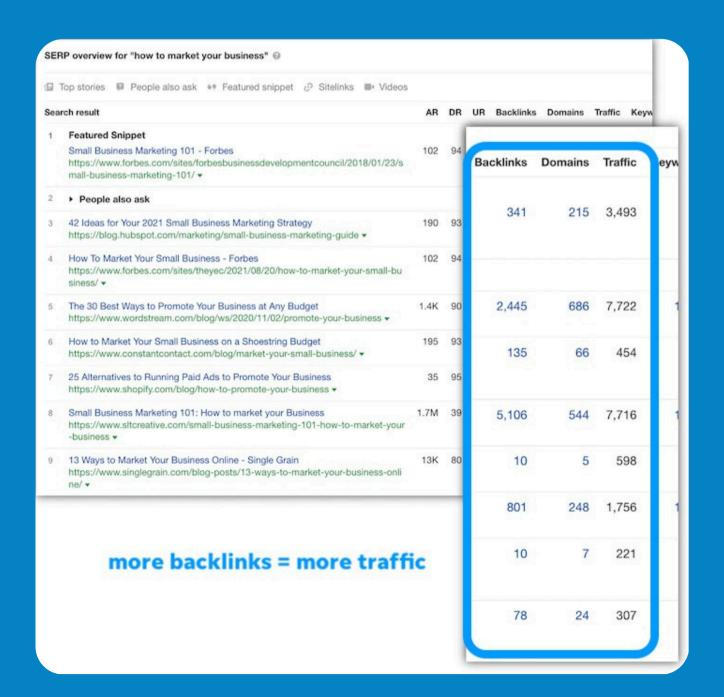
# 9) Regularly Refresh Content

- Update old info and visuals
- Add new, relevant links
- Fresh content improves ranking



### 10) Build Backlinks

- Links from high-authority sites boost your rank
- Guest post on credible sites
- Create valuable content that others link to



# How to increase traffic to your website using social media?



# 11) Boost Traffic with Social Media

- Share your content across popular platforms like Twitter, Instagram, and Pinterest.
- Use compelling visuals and catchy links to draw in your audience.
- More visibility leads to potential backlinks, enhancing your site's authority.



### 12) Use LinkedIn

- Utilize LinkedIn as a publishing platform to enhance visibility.
- Regularly share insightful content to drive traffic to your website.
- Repurpose existing content to keep your posts fresh and engaging.



### 13) Podcasts With Industry Leaders

- Interview or conduct podcast with leaders and share on your blog.
- Boost credibility and website traffic through name recognition.
- Encourage interviewees to share the content with their followers.



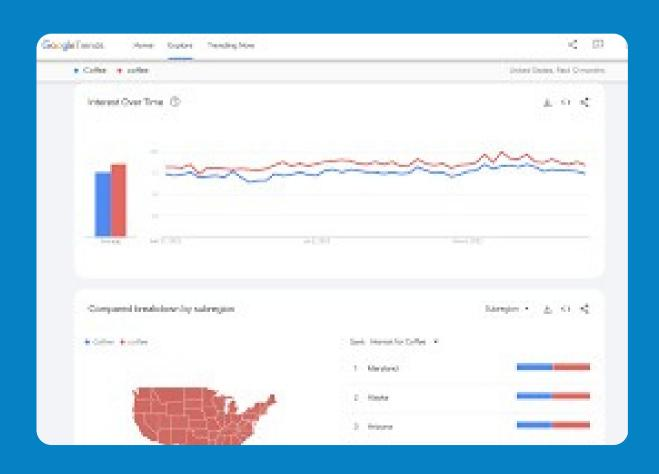
### 14) Add Share Buttons

- Facilitate easy sharing with social media buttons on your site.
- Consider click-to-Tweet features for quick engagement.
- Simplifying sharing increases the chances of your content being spread.



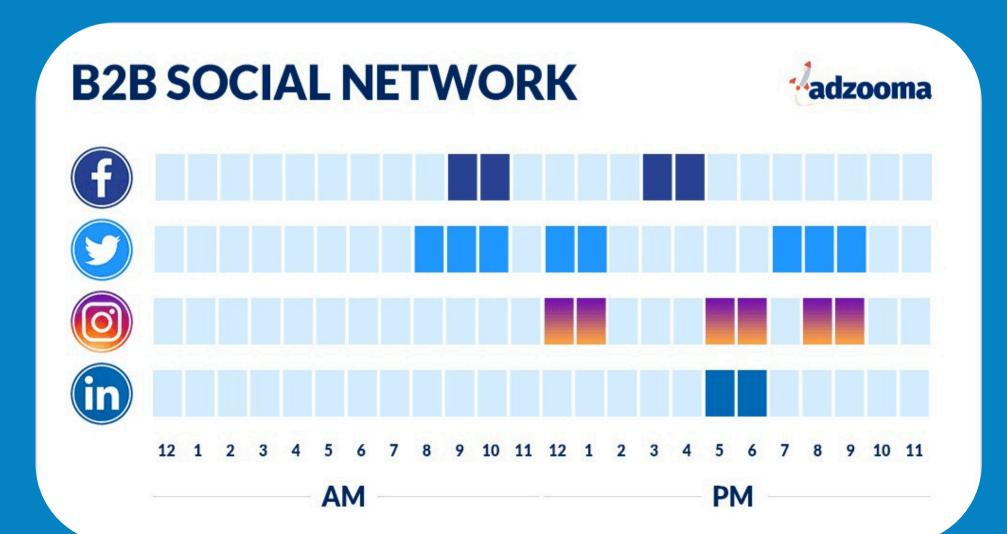
### 15) Research Competitors

- Use tools to check competitors' successful content.
- Identify trending topics to create relevant, engaging content.
- Emulate popular styles and subjects to attract more traffic.



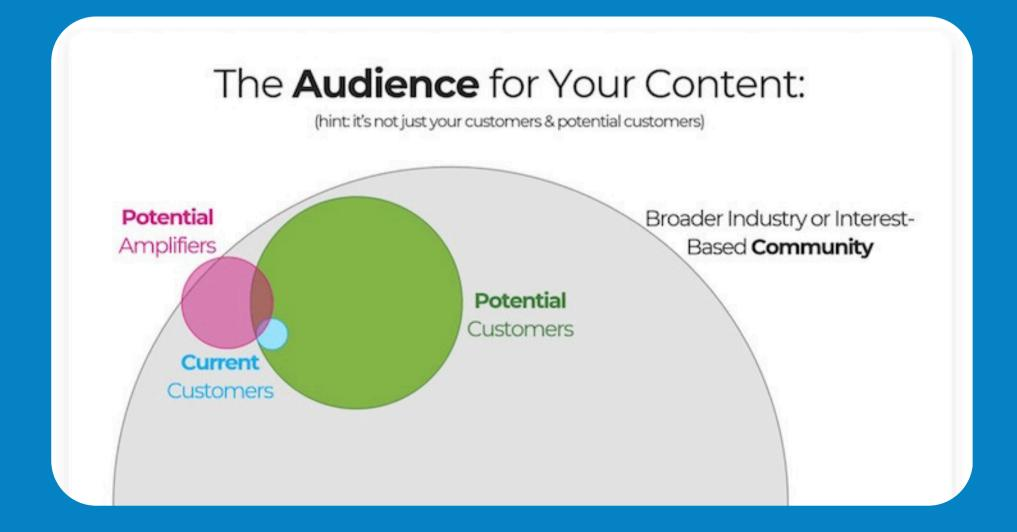
### 16) Optimize Posting Times

- Analyze social media analytics to discover peak engagement times.
- Start with the best posting times, then refine based on your audience's habits.
- Timing your posts can significantly enhance visibility and interaction.

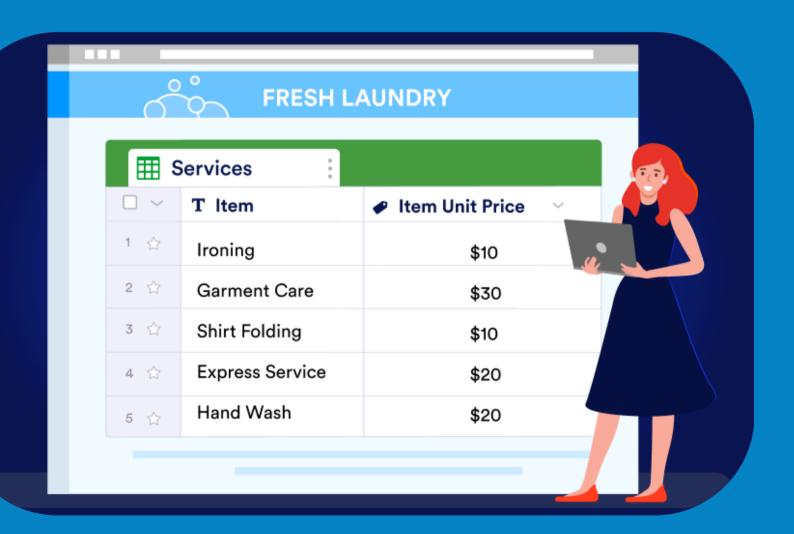


## 17) Engage with Amplifiers

- Create content for industry publications and influencers.
- Build relationships with journalists and thought leaders to expand reach.
- Identify customer evangelists to share your brand within their networks.

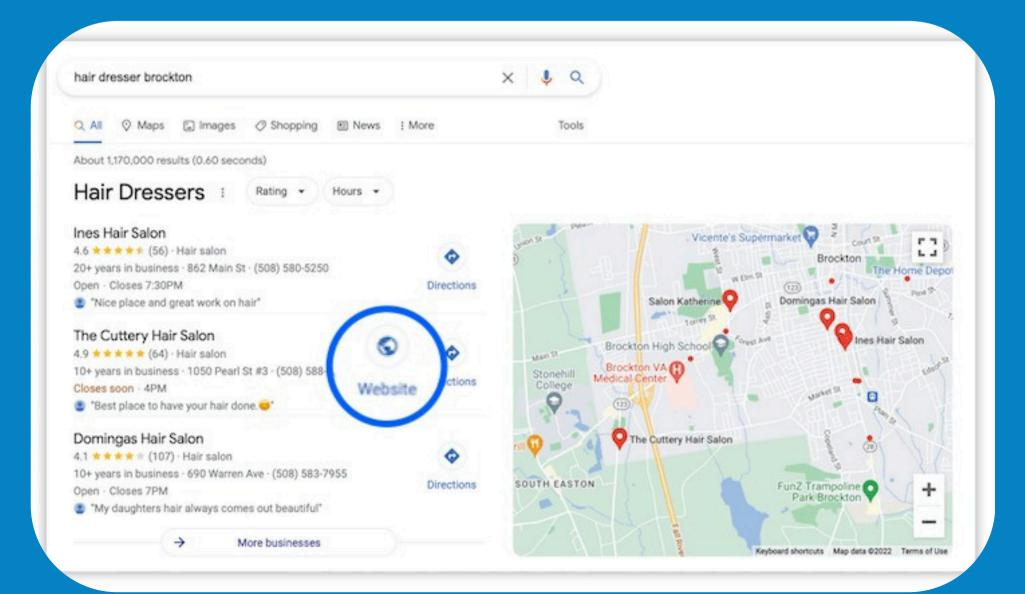


# How to get traffic to your website with listings?




## 18) Optimize Your Listings

- Fill out every section completely.
- Choose the right business category for better discoverability.
- Keep information consistent across all platforms.



### 19) Maximize Google Business Profile

- Rank higher on Google Maps and Search with an optimized profile.
- Add photos and get reviews to boost engagement.
- Update your profile regularly for fresh traffic.



### 20) Don't Forget Other Directories

- Utilize Facebook, Yelp, and Angie's List for additional visibility.
- Each platform offers unique benefits for attracting visitors.
- Ensure your business is listed and active on multiple directories.



### 21) Increase Traffic with Webinars

- Educate your audience and increase traffic.
- Promote through social media and email campaigns.
- Archive and promote past webinars for continuous value



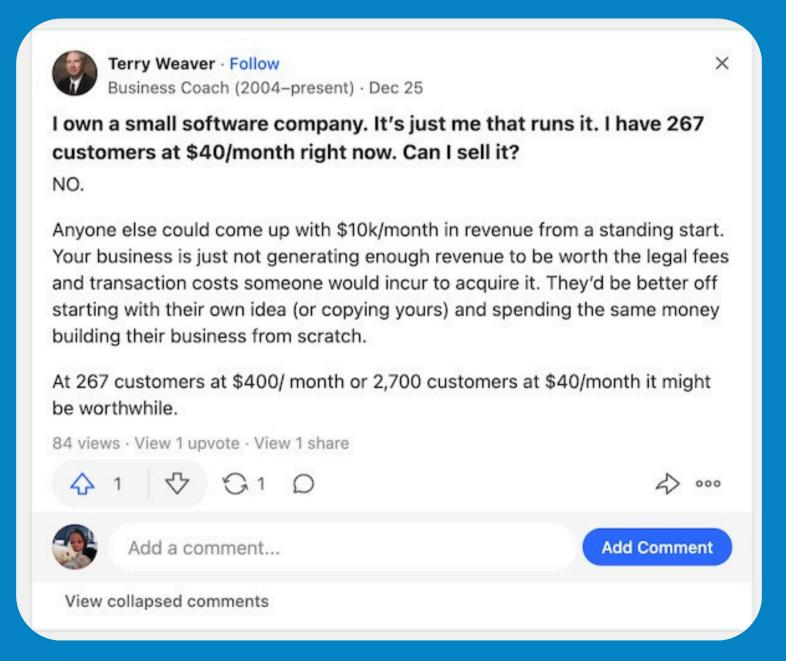
# 22) Reach Out to External Newsletters

- Get featured in industry-related newsletters for a traffic boost.
- Reach a broader audience and potentially find regular readers.
- Build relationships with newsletter curators for future opportunities.



### 23) Participate in Forums

- Contribute valuable insights to groups on LinkedIn, Reddit, and Facebook.
- Share your expertise to build credibility.
- Include links only when relevant and allowed by forum rules.



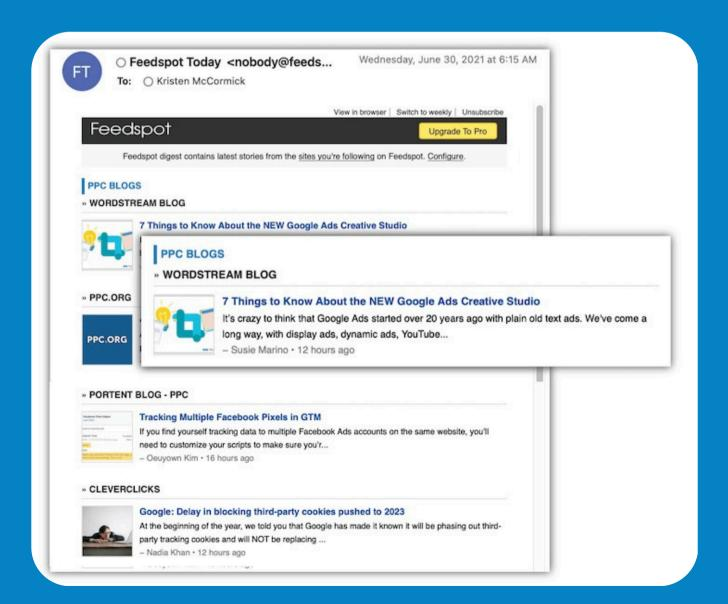
### 24) Attend Conferences

- Gain exposure by attending key industry events.
- Speaking engagements help establish thought leadership.
- Network with professionals and increase website traffic.



### 25) Submit to Aggregator Sites

- Share your blog content through
- RSS feeds to aggregators.
- Get your latest posts in front of new audiences.
- Use both free and paid aggregators for maximum reach.



### 26) Start an Email Newsletter

- Keep your audience informed with curated content.
- Feature blog posts or topics they might not search for.
- Avoid overwhelming your readers with too many emails.

